

Low FODMAP Diet - 7-Day Plan Week 2

JOE LEECH



Low FODMAP Diet - 7-Day Plan Week 2

JOE LEECH | DIET VS DISEASE

Hi, it's Joe Leech here, Dietitian, and I hope you enjoy this plan.

This is a 7-day low FODMAP meal plan for you to jumpstart the beginning of your FODMAP diet and beat digestive stress once and for all.

Below you will find an overview of the week's meal plan, followed by the nutrition information for each day, the shopping list of all ingredients, and the complete list of recipes.

Note that most recipes are for one serving. So if you are preparing/cooking for two people, you need to double the recipes and the shopping list.

However, the recipes that repeat at least once through the week will have more servings. This is because you will prepare several servings at once, and then refrigerate or freeze the other servings as leftovers later in the week for yourself.

The meals that are leftovers of a previous meal will appear greyed-out in the meal plan overview (which means you have prepared them earlier already).

PLEASE NOTE that portion size is important and influences FODMAP rating. Do not exceed recommended portion sizes.

Tea & Coffee Guidelines Per Serving:

- Coffee: black & espresso (2 shots) or instant coffee (1 tsp)
- Strong tea: green, peppermint & white (not dairy) (1 mug or 250ml)
- Weak tea: black, chai & dandelion on water (1 mug or 250ml)
- Milk guidelines: Lactose free milk, almond or rice milk



MON



BREAKFAST

Blueberry Overnight Oats

SNACK 1

Rice Cakes with Peanut Butter

LUNCH

Chicken and Salad Wrap

SNACK 2

Lactose Free Yogurt (Plain or Strawberry), Raspberries

DINNER

Slow Cooker Beef Stew

SNACK 3

Low FODMAP Hot Chocolate

THU



BREAKFAST

Fried Eggs & Steamed Arugula, Low FODMAP toast with butter

Orange

LUNCH

Tuna Salad

SNACK 2 Peanut Butter Rice Krispies

DINNER Brown Rice Noodles & Veggies (low FODMAP)

SNACK 3 Nuts & Dark Chocolate

SUN



BREAKEAST Oat and Banana Pancakes

SNACK 1 Orange & Dark Chocolate

Spinach and Ham Frittata

LUNCH

SNACK 2

Peanut Butter Rice Krispies

DINNER Pan Fried Chicken and Vegetables

SNACK 3 Popcorn

TUE



BREAKFAST Toasted Cheese and Tomato Sandwich



SNACK 1 Danni's Cinnamon Protein Smoothie



LUNCH Potato & Egg Salad



SNACK 2 Rice Cakes with Peanut Butter



Chicken, Pumpkin and Carrot Risotto



SNACK 3 Popcorn

SNACK 1

DINNER





BREAKFAST

Low FODMAP Bircher Muesli



Peanut Butter Rice Krispies



Brown Rice Noodles & Veggies (low FODMAP)



SNACK 2 Two Hard Boiled Eggs



DINNER Low FODMAP Minestrone Soup, Low FODMAP toast with butter



Lactose Free Yogurt (Plain or Strawberry), Mandarin

WED



BREAKFAST

Low FODMAP Bircher Muesli



SNACK 1

Peanut Butter Rice Krispies



LUNCH

Chicken, Pumpkin and Carrot Risotto



SNACK 2

Kiwi (or other low FODMAP fruit)



DINNER

Lemon & Dill Baked Salmon with Vegetables, Brown or White Rice



SNACK 3

Lactose Free Yogurt (Plain or Strawberry), Fresh Strawberries (low...

SAT



BREAKFAST

Low FODMAP Shakshuka



SNACK 1

Danni's Cinnamon Protein Smoothie



Low FODMAP Minestrone Soup



SNACK 2

Kiwi (or other low FODMAP fruit), 10 Brazil Nuts



DINNER Shrimp Tacos (low FODMAP)

SNACK 3 Coconut Chia Pudding



MON TUE **WED FAT** 41% **CARBS** 39% **PROTEIN 20% FAT** 39% **CARBS** 43% **PROTEIN 18% FAT** 33% **CARBS** 45% **PROTEIN 22%** Calories 1932 Carbs 197g Calories 2186 Carbs 238g Calories 1728 Carbs 196g Fat 91g Fiber 30g Fat 98g Fiber 29g Fiber 19g Fat 63g Saturated 27g Sugar 69g Saturated 22g Sugar 34g Saturated 17g Sugar 65g Protein 98g Polyunsaturated 14g Protein 98g Polyunsaturated 29g Protein 99g Polyunsaturated 12g Monounsaturated 32g Monounsaturated 38g Monounsaturated 28g THU FRI SAT **FAT 47% FAT** 36% CARBS 51% **PROTEIN 13% FAT** 43% **PROTEIN 18%** CARBS 36% **PROTEIN 17% CARBS** 39% Calories 1739 Carbs 159g Calories 1731 Carbs 224g Calories 1783 Carbs 176g Fat 70g Fiber 22g Fiber 33g Fat 93g Fiber 19g Fat 88g Saturated 27g Sugar 55g Saturated 23g Sugar 66g Saturated 30g Sugar 45g Polyunsaturated 24g Protein 77g Protein 60g Polyunsaturated 11g Protein 82g Polyunsaturated 11g

Monounsaturated 25g

SUN

FAT 43% CARBS 44% PROTEIN 13%

Calories 1842Carbs 208gFat 89gFiber 24gSaturated 29gSugar 72gPolyunsaturated 20gProtein 63g

Monounsaturated 27g

Monounsaturated 31g



Monounsaturated 20g

BREAD, FISH, MEAT & CHEESE 1 1/8 ozs Bacon 1/8 Avocado 2 cups Arugula 1/4 cup Blueberries 2 1/4 cups Baby Spinach 1 3/4 ozs Cheddar Cheese 8 Green Banana 1/3 cup Basil Leaves 8 1/8 ozs Chicken Breast 3 1/2 ozs Chicken Tenderloin 4 Kiwi 2 2/3 ozs Broccoli 1 Lemon 4 1/2 Carrot 2 Corn Tortilla 1 oz Feta Cheese 1/4 cup Lemon Juice 1/2 stalk Celery 2 1/8 ozs Gluten Free Wrap 1 tsp Lemon Zest 1/3 oz Cherry Tomatoes 4 slices Gluten-Free Bread 1 tbsp Lime Juice 1 tbsp Chives 1 Mandarin 1/4 cup Cilantro 3 1/3 tbsps Parmesan Cheese 3 Navel Orange 1 1/4 Cucumber 6 1/3 ozs Salmon Fillet 2 1/8 ozs Raspberries 1 oz Shaved Ham 2 2/3 ozs Eggplant 1/2 oz Strawberries 2 tbsps Fresh Dill 4 1/16 ozs Shrimp 1/2 cup Green Beans 5 1/4 ozs Top Sirloin Steak **BREAKFAST** 2 2/3 ozs Green Cabbage **CONDIMENTS & OILS** 3/4 cup All Natural Peanut Butter 5 stalks Green Onion 1/2 cup Maple Syrup 2 3/4 tbsps Balsamic Vinegar 1 1/2 cups Iceberg Lettuce 4 Plain Rice Cake 1 tbsp Coconut Oil 1/2 cup Leeks 2 1/2 cups Rice Puffs Cereal 7 1/16 ozs Mini Potatoes 1 1/2 tsps Dijon Mustard 1/4 cup Extra Virgin Olive Oil 1/4 cup Mixed Greens **SEEDS, NUTS & SPICES** 2 1/3 tbsps Garlic Infused Oil 2/3 cup Parsley 1 Bay Leaf 1 1/8 tbsps Maple Syrup 4 1/4 ozs Pumpkin 1/4 cup Brazil Nuts 2 tbsps Radishes 2 tbsps Mayonnaise 1/2 tsp Cardamom 8 1/2 ozs Red Bell Pepper 2 tbsps Tamari 2 1/2 tbsps Chia Seeds 1 tsp Whole Grain Mustard 1 1/2 Tomato 1/4 tsp Chili Powder 1 1/2 Yellow Potato COLD 1 1/8 tbsps Cinnamon 1/2 Zucchini 1/4 cup Coriander 2 2/3 tbsps Butter **BOXED & CANNED** 1 1/2 tsps Curry Powder 10 1/2 Egg 1/4 tsp Dried Basil 1/2 cup Arborio Rice 2 tbsps Lactose Free Cream 1 tsp Ground Ginger 1 cup Lactose Free Milk 2/3 cup Basmati Rice 1/4 tsp Oregano 5 1/4 ozs Brown Rice Fettuccine 1 1/4 lbs Lactose Free Yogurt 1 1/4 tsps Paprika 1 1/2 cups Unsweetened Almond Milk 1/3 cup Canned Coconut Milk 2 tbsps Pumpkin Seeds 3 1/4 cups Chicken Stock **OTHER** 2 tbsps Raw Peanuts 1/2 cup Chickpeas 2 scoops Vanilla Protein Powder 1/3 oz Slivered Almonds 7 1/16 ozs Diced Tomatoes 1 1/16 ozs Walnuts 2 2/3 ozs Gluten Free Pasta

7 1/16 ozs Popcorn

VEGETABLES



FRUITS



- 1/3 cup Frozen Edamame
- 1 tbsp Tomato Paste
- 1 can Tuna

BAKING

- 2 tbsps Baking Powder
- 1 tsp Cane Sugar
- 2 tbsps Cocoa Powder
- 1 1/2 tsps Corn Starch
- 2 1/8 ozs Dark Chocolate
- 2 tbsps Dried Unsweetened
 - Cranberries
- 1/3 cup Oat Bran
- 1 3/4 cups Oats
- 3/4 cup Rice Flour
- 2 tbsps Unsweetened Shredded
 - Coconut
- 2/3 tsp Vanilla Extract



Blueberry Overnight Oats

1 SERVING 8 HOURS



INGREDIENTS

1/4 cup Oats (rolled)

1/4 cup Unsweetened Almond Milk (or other low FODMAP milk alternative)

11/2 tsps Chia Seeds

1/2 tsp Maple Syrup

1/4 tsp Cinnamon

1/4 cup Blueberries

1/3 oz Slivered Almonds (or other low

FODMAP nuts)

1/8 tsp Vanilla Extract (or essence)

1 1/8 ozs Lactose Free Yogurt (1/2 cup)

NUTRITION

AMOUNT PER SERVING

Calories	231	Carbs	31g
Fat	9g	Fiber	6g
Saturated	1g	Sugar	10g
Polyunsat	1g	Protein	7g
Monounsa	1g		

- O1 Combine oats, milk, chia seeds, maple syrup, cinnamon and yogurt together in a large tupperware container. Stir well to mix. Seal and place in the fridge overnight (or for at least 8 hours).
- 02 Remove oats from fridge. Use single-serving size mason jars or airtight containers and place a large spoonful of the oat mix in the bottom of each, then a layer of blueberries followed by a layer of slivered almonds. Repeat until all ingredients are used up. Store in the fridge until ready to eat. Enjoy hot or cold!
- 03 NOTE: If following the meal plan: Prep this evening's dinner this morning as the stew will cook in the slow cooker over the day.



Toasted Cheese and Tomato Sandwich

1 SERVING 15 MINUTES



INGREDIENTS

2 slices Gluten-Free Bread (or low FODMAP bread alternative)

1/2 Tomato (sliced)

1/8 Avocado (optional)

2/3 oz Cheddar Cheese (1 slice, or other low FODMAP cheese)

Sea Salt & Black Pepper (to taste)

NUTRITION

AMOUNT PER SERVING

Calories	284	Carbs	29g
Fat	15g	Fiber	5g
Saturated	4g	Sugar	5g
Polyunsat	2g	Protein	9g
Monounsa	7g		

- 01 Add cheese, tomato and avocado (optional) on bread and toast in sandwich toaster.
- 02 Sprinkle with sea salt and pepper to taste.
- 03 Slice diagonally and enjoy!



Low FODMAP Bircher Muesli

2 SERVINGS 5 MINUTES



INGREDIENTS

1/2 cup Oats (rolled)

2 tbsps Pumpkin Seeds

2 tbsps Dried Unsweetened Cranberries

1/2 cup Water

2 tsps Cinnamon

1/2 cup Unsweetened Almond Milk (or Low FODMAP milk alternative)

2 tbsps Unsweetened Shredded Coconut (optional)

NUTRITION

AMOUNT PER SERVING

Calories	184	Carbs	24g
Fat	9g	Fiber	6g
Saturated	4g	Sugar	6g
Polyunsat	2g	Protein	5g
Monounsa	2g		

- O1 Place oats and pumpkin seeds in a food processor and pulse a few times to make the oats smaller. This will improve the texture of your Bircher.
- 02 Pour oats into a bowl and add all other dry ingredients, mix well.
- 03 Pour in the milk and water, cover and place in the fridge overnight.
- 04 In the morning, scoop out your serve, add a dollop of yoghurt or a splash of milk to loosen the mixture, add some fruit and breakfast is served.



Fried Eggs & Steamed Arugula

1 SERVING 10 MINUTES



INGREDIENTS

2 cups Arugula

1 tbsp Water

Sea Salt & Black Pepper (to taste)

1 tbsp Extra Virgin Olive Oil

2 Egg

NUTRITION

AMOUNT PER SERVING

Calories	272	Carbs	2g
Fat	23g	Fiber	1g
Saturated	5g	Sugar	1g
Polyunsat	3g	Protein	14g


Monounsa... 14g

- 01 Heat a pan over medium heat and add arugula and water. Stir just until wilted, then remove from heat. Season with sea salt, pepper and olive oil. Transfer to a plate.
- 02 In the same pan, cook your eggs. Season with sea salt and pepper.
- 03 Plate the arugula with eggs. Enjoy!



Low FODMAP toast with butter

1 SERVING 5 MINUTES



INGREDIENTS

1 slice Gluten-Free Bread (or Spelt or Wheat Sourdough)

1 tbsp Butter (or dairy free spread)

NUTRITION

AMOUNT PER SERVING

Calories	179	Carbs	12g
Fat	14g	Fiber	1g
Saturated	7g	Sugar	2g
Polyunsat	1g	Protein	2g
Monounsa	5g		

DIRECTIONS

01 Spread butter onto toast and enjoy!



Low FODMAP Shakshuka

1 SERVING 15 MINUTES



INGREDIENTS

11/2 tsps Garlic Infused Oil

11/2 tsps Curry Powder (check no onion or garlic)

1/4 tsp Paprika

1/4 tsp Sea Salt

3 1/2 ozs Diced Tomatoes (1/2 can)

1/4 cup Parsley (chopped)

1 Egg

2 2/3 ozs Eggplant (diced)

11/3 ozs Red Bell Pepper (seeded and diced)

1/4 cup Coriander (or basil, chopped)

1 oz Feta Cheese (crumbled)

NUTRITION

AMOUNT PER SERVING

Calories	286	Carbs	16g
Fat	18g	Fiber	6g
Saturated	6g	Sugar	7g
Polyunsat	1g	Protein	13g
Monounsa	2g		

- 01 Heat olive oil in a large pan over medium-high heat. Add eggplant and capsicum and sautee.
- 02 Reduce heat and add the spices, cook for 2 minutes, stirring constantly.
- O3 Add canned tomatoes with the juice and salt and pepper to taste. Bring to the boil and reduce heat, then cook uncovered stirring occasionally for about 30 minutes.
- 04 Remove from heat and using a spatula or the back of a spoon, create 2 pockets/indents in the tomato sauce. Crack an egg into each pocket, cover the pan with a lid and cook until the eggs are set, about 7-8 minutes until the eggs are cooked to your liking.
- 05 Add crumbled feta and fresh herbs on top and serve.



Oat and Banana Pancakes

6 SERVINGS 30 MINUTES



INGREDIENTS

6 Green Banana (mashed well)

3/4 cup Unsweetened Almond Milk (200ml or low FODMAP milk alternative)

1 cup Oats (100g, rolled)

2 Egg (large)

1/3 cup Oat Bran (40g, unprocessed)

2 tbsps Baking Powder

1/4 tsp Sea Salt (pinch, to taste)

3/4 tsp Cinnamon

3/4 cup Rice Flour (100g)

NUTRITION

AMOUNT PER SERVING

Calories	272	Carbs	57g
Fat	4g	Fiber	6g
Saturated	1g	Sugar	15g
Polyunsat	1g	Protein	7g
Monounsa	1g		

- 01 Weigh or measure all dry ingredients into a food processor or blender and process until they are fine.
- O2 Add the bananas, eggs and gradually pour in the milk and mix until the mixture has a slightly runny consistency. Add more milk if required.
- 03 Rest batter for 15 mins. Note that the mixture will thicken during resting so add more milk if it is too thick to spoon into a frypan.
- 04 Heat some butter and/or spray oil in a frypan over a medium heat.
- 05 Spoon the mixture (about 2 tbsp per pancake) into the frypan to form ~9cm pancakes.
- O6 Cook until bubbles start to form on the top (reduce the heat if required to prevent burning).
- 07 Flip and cook ~1 min on the other side (pancakes should be golden on both sides).
- 08 Add toppings and maple syrup as desired.



Rice Cakes with Peanut Butter

1 SERVING 5 MINUTES



INGREDIENTS

2 Plain Rice Cake

2 tbsps All Natural Peanut Butter (smooth)

NUTRITION

AMOUNT PER SERVING

Calories	261	Carbs	22g
Fat	17g	Fiber	2g
Saturated	3g	Sugar	4 g
Polyunsat	4g	Protein	9g

Monounsa... 8g

DIRECTIONS

01 Spread peanut butter across the rice cakes and enjoy!



Danni's Cinnamon Protein Smoothie

1 SERVING 5 MINUTES



INGREDIENTS

1 scoop Vanilla Protein Powder

1 Green Banana (green only for low FODMAP)

2 Ice Cubes

3/4 cup Water

1/4 tsp Cardamom (optional)

1/4 tsp Cinnamon

NUTRITION

AMOUNT PER SERVING

Calories	202	Carbs	35g
Fat	1 g	Fiber	4g
Saturated	0g	Sugar	15g
Polyunsat	0g	Protein	16g
Monounsa	0g		

DIRECTIONS

O1 Add all ingredients to blender and blend until smooth. Pour into a glasses and enjoy!



Peanut Butter Rice Krispies

6 SERVINGS 30 MINUTES



INGREDIENTS

1 tbsp Coconut Oil1/2 cup Maple Syrup1/2 cup All Natural Peanut Butter2 1/2 cups Rice Puffs Cereal

NUTRITION

AMOUNT PER SERVING

Calories	242	Carbs	28g
Fat	13g	Fiber	1 g
Saturated	4g	Sugar	18g
Polyunsat	3g	Protein	5g
Monounsa	6g		

- 01 Grease a loaf pan with coconut oil or line with parchment paper (use a larger baking dish if serving size is adjusted higher).
- 02 In a medium pot over low-medium heat, whisk together maple syrup and peanut butter until thoroughly combined. Remove from heat and let cool, about 5 minutes.
- 03 Add puffed rice and gently mix with a spatula until evenly coated.
- 04 Transfer to loaf pan and press down firmly. Freeze for 20 minutes or until firm. Slice into bars or squares and enjoy!



Orange

2 SERVINGS 2 MINUTES



INGREDIENTS

2 Navel Orange

NUTRITION

AMOUNT PER SERVING

Calories	69	Carbs	18g
Fat	0g	Fiber	3g
Saturated	0g	Sugar	12g
Polyunsat	0g	Protein	1g
Monounsa:	0g		

DIRECTIONS

01 Slice into wedges or peel and section. Enjoy!



Orange & Dark Chocolate

1 SERVING 3 MINUTES



INGREDIENTS

1 Navel Orange (peeled or sliced)
1 1/16 ozs Dark Chocolate (broken into pieces)

NUTRITION

AMOUNT PER SERVING

Calories	238	Carbs	32g
Fat	12g	Fiber	4g
Saturated	8g	Sugar	18g
Polyunsat	0g	Protein	4g
Monounsa:	0g		

DIRECTIONS

01 Peel and section oranges or slice into wedges. Divide into bowl and top with dark chocolate. Enjoy!



Chicken and Salad Wrap

1 SERVING 10 MINUTES



INGREDIENTS

2 1/8 ozs Gluten Free Wrap (1 wrap)

 ${\bf 1\,1/16\;ozs}$ Cheddar Cheese (or other low

FODMAP cheese, optional)

13/4 ozs Chicken Breast (shredded)

2 tbsps Radishes (thinly sliced)

1/2 cup Iceberg Lettuce (shredded)

1/2 Tomato (sliced)

1/2 Cucumber (sliced)

1 tbsp Mayonnaise (optional)

NUTRITION

AMOUNT PER SERVING

Calories	469	Carbs	40g
Fat	25g	Fiber	7 g
Saturated	8g	Sugar	6g
Polyunsat	7g	Protein	27g
Monounsa	6g		

DIRECTIONS

01 Prepare all ingredients and add onto wrap.



Potato & Egg Salad

1 SERVING 25 MINUTES



INGREDIENTS

7 1/16 ozs Mini Potatoes (or other potato)

2 Egg

1 tsp Extra Virgin Olive Oil

1/4 cup Parsley (optional, finely chopped)

1 stalk Green Onion (spring onion, green part only, chopped)

1/4 cup Green Beans (40g, trimmed)

11/3 ozs Red Bell Pepper (chopped)

1 tbsp Chives (chopped)

1/4 Cucumber (chopped)

1 tbsp Mayonnaise

1 tsp Lemon Juice

1 tsp Whole Grain Mustard

NUTRITION

AMOUNT PER SERVING

Calories	476	Carbs	44g
Fat	25g	Fiber	6g
Saturated	6g	Sugar	5g
Polyunsat	9g	Protein	18g
Monounsa	9g		

- 01 Scrub and cut the potatoes into bite sized pieces (peel if necessary). Prepare the green beans by cutting into small pieces. Place the potatoes in a large saucepan and cover with water. Place the lid on the saucepan and bring the water to a rolling boil over medium high heat. Then turn down the heat to medium low and allow to boil for 15 to 20 minutes until the potatoes are tender. Add the green beans to the saucepan, about 3 minutes before you drain the potatoes. Allow the green beans to cook for 2 to 3 minutes, until tender and brightly coloured. Drain and place to one side to cool.
- 02 While the potatoes cook, hard-boil the eggs. Place the eggs in a small saucepan of water and cover with cold water. Place the saucepan over medium high heat and bring the water to a rolling boil. Allow to boil for two minutes before turning the heat down to the lowest heat setting. Cook for 10 to 12 minutes. Drain and run the eggs under cold water before peeling. Cut the eggs into quarters.
- 03 While the eggs cook, prepare the cucumber and red bell peppers. Peel the cucumber and cut into short sticks. Deseed and dice the red bell peppers. Finely chop the spring onions, parsley (optional) and chives.
- 04 Make the salad dressing by mixing together the oil, wholegrain mustard, mayonnaise, lemon juice and a couple of grinds of black pepper.
- 05 In a large bowl gently mix together the potatoes, green beans, hard-boiled eggs, cucumber, red bell peppers, spring onions, chives and salad dressing. Season with a couple of grinds of black pepper.



Tuna Salad

1 SERVING 10 MINUTES



INGREDIENTS

- 1 can Tuna (in oil, drained)
- **1 cup** Iceberg Lettuce (chopped, or spinach or rocket)
- **1 stalk** Green Onion (green tips only, finely sliced)

Sea Salt & Black Pepper (to taste)

- 1/2 Tomato (cut into chunks)
- 1/2 Cucumber (sliced)
- 11/3 ozs Red Bell Pepper (sliced)
- 1 tbsp Balsamic Vinegar

NUTRITION

Monounsa:...

AMOUNT PER SERVING

Calories	214	Carbs	14g
Fat	2g	Fiber	2g
Saturated	0g	Sugar	7 g
Polyunsat	1g	Protein	35g

0g

DIRECTIONS

01 Add all ingredients to a large bowl and mix until well combined. Enjoy!



Spinach and Ham Frittata

1 SERVING 30 MINUTES



INGREDIENTS

11/2 Egg

1 oz Shaved Ham

1/8 tsp Sea Salt

1/8 tsp Black Pepper

1/4 cup Baby Spinach (or one bunch english spinach, chopped)

1/3 oz Cherry Tomatoes (3 tomoatoes, halved)

11/3 tbsps Parmesan Cheese

2 tbsps Lactose Free Cream

1/4 cup Mixed Greens (Per serve, or spinach or rocket (arugula) on the side)

3/4 tsp Extra Virgin Olive Oil

NUTRITION

AMOUNT PER SERVING

Calories	290	Carbs	5 g
Fat	22g	Fiber	0g
Saturated	10g	Sugar	1 g
Polyunsat	2g	Protein	17g
Monounsa	5g		

- 01 Preheat oven to 340°F (170°C) fan forced. Grease a 6cm-deep, 19cm square cake pan. Line base and sides with baking paper, allowing a 2cm overhang on 2 sides.
- O2 Arrange half the spinach in prepared pan. Top with half the ham. Repeat with remaining spinach and ham.
- 03 Whisk eggs, cream and cheese together in a jug. Pour over spinach mixture. Top with tomato halves, cut-side up.
- 04 Bake for 35-40 minutes or until golden and set.
- O5 Cut the frittata into 4 pieces. Serve one piece of frittata with the salad leaves. Freeze the remaining for quick lunches/snacks.



Lactose Free Yogurt (Plain or Strawberry)

1 SERVING 5 MINUTES



INGREDIENTS

6 ozs Lactose Free Yogurt (or 1 small tub)

NUTRITION

AMOUNT PER SERVING

Calories	150	Carbs	25g
Fat	2g	Fiber	0g
Saturated	1g	Sugar	18g
Polyunsat	0g	Protein	6g
Monounsa	0g		

DIRECTIONS

01 Scoop into a bowl and enjoy!



Raspberries

1 SERVING 1 MINUTE



INGREDIENTS

2 1/8 ozs Raspberries (30 raspberries or other low FODMAP berry serve)

NUTRITION

AMOUNT PER SERVING

Calories	31	Carbs	7g
Fat	0g	Fiber	4g
Saturated	0g	Sugar	3g
Polyunsat	0g	Protein	1 g
Monounsa	0g		

DIRECTIONS

01 Wash berries and enjoy!



Kiwi (or other low FODMAP fruit)

1 SERVING 5 MINUTES



INGREDIENTS

DIRECTIONS

2 Kiwi

01 Peel and slice. Enjoy!

NUTRITION

AMOUNT PER SERVING


4 (Carbs	20g
g I	Fiber	4g
g s	Sugar	12g
g I	Protein	2g
	g g	4 Carbs g Fiber g Sugar g Protein

Monounsa... Og



Two Hard Boiled Eggs

1 SERVING 15 MINUTES



INGREDIENTS

2 Egg

NUTRITION

AMOUNT PER SERVING

Calories	144	Carbs	1 g
Fat	10g	Fiber	0g
Saturated	3g	Sugar	0g
Polyunsat	2g	Protein	13g
Monounsa	4g		

- 01 Place eggs in a saucepan and cover with water. Bring to a boil over high heat
- Once boiling, turn off the heat but keep the saucepan on the hot burner. Cover and let sit for 10 to 12 minutes.
- 03 Strain the water and fill the saucepan with cold water. Let the eggs sit until cool enough to handle. Peel and enjoy!



10 Brazil Nuts

1 SERVING 5 MINUTES



INGREDIENTS

1/4 cup Brazil Nuts (10 nuts or 40g)

NUTRITION

AMOUNT PER SERVING

Calories	219	Carbs	4g
Fat	22g	Fiber	3g
Saturated	5g	Sugar	1 g
Polyunsat	8g	Protein	5g
Monounsa	8g		

DIRECTIONS

01 Divide into bowls and enjoy!



Slow Cooker Beef Stew

1 SERVING 55 MINUTES



INGREDIENTS

5 1/4 ozs Top Sirloin Steak (or beef chuck steak)

11/2 tsps Corn Starch (Dissolve in cold water before adding)

1 tsp Sea Salt

1/2 tsp Black Pepper

2 tsps Garlic Infused Oil

1 Yellow Potato (large, chopped)

1/2 Carrot (large, peeled and roughly chopped)

1 tsp Ground Ginger

1/4 cup Chicken Stock (check for no onion or garlic)

2 stalks Green Onion (spring onion, green parts only, chopped)

1/4 tsp Oregano (dried)

3 1/2 ozs Diced Tomatoes (1/4 can)

1 tbsp Tomato Paste

1/4 tsp Dried Basil

2 tbsps Lemon Juice (squeeze of lemon)

2 tbsps Parsley (chopped, optional)

1 Bay Leaf

NUTRITION

AMOUNT PER SERVING

Calories 617 Carbs 49g

- 01 Peel and cut the carrot and potato into chunks.
- O2 Chop beef into 2 cm cubes, rub with olive oil and season with salt and pepper. Heat a large non-stick fry pan over medium heat. Brown beef in batches using the garlic infused oil. Add the beef to the slow cooker and pour over the tomatoes and tomato paste.
- 03 Make the stock if needed. Add the stock to the fry pan and stir around (this is to capture the flavour), and then add to the slow cooker. Stir in the spring onions, chopped carrots, oregano, bay leaf, and basil. Add a few grinds of salt and pepper.
- 04 Turn the slow cooker on the low setting for 8-9 hours.
- O5 Add a squeeze of lemon juice to bring out the flavours in the stew. If the stew is too runny, dissolve the cornstarch into in a small amount of warm water, and mix through the stew. Allow to thicken for a few minutes.
- O6 Season with an extra drizzle of garlic infused oil and a couple of grinds of salt and pepper. Serve in bowls, season with chopped parsley (optional) and with a side of toasted sourdough or low FODMAP bread.



Fat32gFiber7gSaturated10gSugar11gPolyunsat...2gProtein38g

Monounsa... 16g



Chicken, Pumpkin and Carrot Risotto

2 SERVINGS 35 MINUTES



INGREDIENTS

2 cups Chicken Stock (or vegetable, no onion/garlic)

1/2 tsp Sea Salt (divided)

1/2 cup Arborio Rice (or other risotto rice)

2 tbsps Lemon Juice

6 1/3 ozs Chicken Breast (cut into chunks)

1 stalk Green Onion (spring onion, green tip only, chopped)

1 Carrot

2 tsps Garlic Infused Oil

4 1/4 ozs Pumpkin (kent/jap variety)

2 tsps Butter (or dairy free spread)

1tsp Lemon Zest

1 cup Baby Spinach

2 tbsps Parmesan Cheese (15g, grated)

NUTRITION

AMOUNT PER SERVING

Calories	463	Carbs	51g
Fat	12g	Fiber	2g
Saturated	4g	Sugar	5g
Polyunsat	1g	Protein	38g
Monounsa	6a		

- 01 Preheat the oven to 200C (390F) bake function. Peel and chop the pumpkin & carrot into 1.5cm (0.60 inch) pieces. Place in an oven dish, drizzle with half of the olive oil and season with salt and pepper. Bake for 20 to 25 minutes (until soft and slightly golden). Toss a couple of times during cooking.
- While the roast veggies are cooking, cook the chicken and make the risotto. Heat the remaining olive oil in a non-stick fry pan over medium-high heat. Cook the chicken until there are no pink bits and the chicken is cooked all the way through, about 3-5 minutes. Remove from the pan and place into a small bowl to the side. Make the stock if using stock cubes, and shred the spinach. Re-heat the fry pan over medium heat. Fry the green onion tips in the butter and garlic infused oil for two minutes. Add the rice, stir through the mixture for about 1 minute.
- 03 Next add 125ml (1/2 a cup) of stock at a time, stir every now and then until the liquid has absorbed into the rice. Carry on adding and stirring in the stock, a splash at a time. Turn down the heat to medium low if needed (if the rice is cooking too quickly and starting to stick to the bottom of the pan). Once the rice has ab sorbed about 3/4 of the stock, check and see if the rice is cooked (should take about 20 minutes). If it isn't, add more stock and continue cooking for another few minutes. While the risotto cooks, zest the lemons (the trick is just to zest the yellow layer and not the bitter white layer underneath).
- 04 While the rice finishes cooking, stir through the shredded spinach, lemon juice, lemon zest and chicken. Season with salt and pepper. Then stir through the roast veggies and grated cheese.
- 05 Serve the pumpkin and carrot risotto in a bowl.



Lemon & Dill Baked Salmon with Vegetables

1 SERVING 25 MINUTES



INGREDIENTS

6 1/3 ozs Salmon Fillet

1 tbsp Extra Virgin Olive Oil

2 tbsps Fresh Dill (chopped)

1 Lemon (juiced, slices for effect)

1/4 tsp Sea Salt (or more to taste)

1 Carrot (chopped)

2 2/3 ozs Broccoli

11/2 tsps Dijon Mustard

NUTRITION

Monounsa...

AMOUNT PER SERVING

Calories	444	Carbs	14g
Fat	25g	Fiber	4g
Saturated	4g	Sugar	5g
Polyunsat	6g	Protein	39g

- 01 Preheat the oven to 450°F (230°C).
- 02 Line a baking sheet with aluminum foil or baking paper and place the salmon in the middle.
- 03 In a small bowl, combine the dill, oil, dijon, olive oil and lemon juice.
- 04 Marinade the salmon then top with lemon slices.
- $\,$ 05 $\,$ Bake for 12-15 minutes or until cooked through and flaky.
- 06 Meanwhile, microwave, steam or boil the carrot and broccoli.
- 07 Serve fish with vegetables.



Brown or White Rice

1 SERVING 45 MINUTES



INGREDIENTS

2/3 cup Basmati Rice (uncooked)1/2 cup Water

NUTRITION

AMOUNT PER SERVING

Calories	156	Carbs	33g
Fat	1g	Fiber	2g
Saturated	0g	Sugar	0g
Polyunsat	0g	Protein	3g
Monounsa:	0g		

DIRECTIONS

O1 Combine the brown rice and water together in a saucepan. Place over high heat and bring to a boil. Once boiling, reduce heat to a simmer and cover with a lid. Let simmer for 40 minutes or until water is absorbed. Remove lid and fluff with a fork. Enjoy!



Brown Rice Noodles & Veggies (low FODMAP)

2 SERVINGS 20 MINUTES



INGREDIENTS

5 1/4 ozs Brown Rice Fettuccine

2 tbsps Tamari

11/2 tsps Maple Syrup

1 tbsp Lime Juice

1/4 cup Water

2 3/4 ozs Red Bell Pepper (chopped)

1/3 cup Frozen Edamame (thawed)

2 tbsps Raw Peanuts (chopped)

1/4 cup Cilantro (chopped, optional)

NUTRITION

AMOUNT PER SERVING

Calories	395	Carbs	67g
Fat	9g	Fiber	6g
Saturated	1g	Sugar	6 g
Polyunsat	2g	Protein	13g
Monounsa	3g		

- O1 Cook the pasta according to the directions on the package. Once the pasta is cooked and strained, run cold water over the pasta to prevent from overcooking. Add back to the pot.
- 02 While the pasta cooks, in a small pot over medium-low heat add the tamari, maple syrup, lime juice and water. Bring to a low boil. Add the bell pepper and edamame and cook for 3 to 5 minutes, until cooked through.
- O3 Pour the sauce and edamame mixture over the pasta and toss to combine. Serve with chopped peanuts and cilantro on top. Enjoy!



Low FODMAP Minestrone Soup

2 SERVINGS 1 HOUR 15 MINUTES



INGREDIENTS

11/2 tsps Extra Virgin Olive Oil

11/8 ozs Bacon (optional)

1/2 cup Leeks (green parts only, chopped)

1 Carrot (large, chopped)

1/2 stalk Celery (finely chopped)

1 cup Chicken Stock (or vegetable - check no onion or garlic)

1/2 Zucchini (medium, chopped)

2 2/3 ozs Gluten Free Pasta (1/2 cup, spirals or shells)

1 cup Baby Spinach

1/2 Yellow Potato (small)

11/2 tsps Garlic Infused Oil

11/3 cups Water (boiling)

1/2 cup Chickpeas (from a can)

1/4 cup Basil Leaves

NUTRITION

AMOUNT PER SERVING

Calories	390	Carbs	55g
Fat	13g	Fiber	6g
Saturated	3g	Sugar	7g
Polyunsat	1g	Protein	15g
Monounsa:	5g		

- O1 Dice the potato and carrot, finely slice the celery, finely chop the green leek tips, and remove the rind and cut the bacon into small pieces. Place a large saucepan over medium heat. Add the garlic infused oil, carrot, bacon, potato, celery and green leek tips. Saute gently for 15 to 20 minutes until the ingredients start to soften. Add a drizzle of olive oil and turn down the heat if needed (you want the vegetables soft but not too brown).
- 02 While the veggies soften, dice the zucchinis, and thinly slice the spinach leaves. Make the low FODMAP stock if needed. Drain and rinse the chickpeas, before draining again.
- 03 Then add low FODMAP stock, hot water, diced zucchinis, spinach leaves, and chickpeas. Bring to the boil and allow to simmer on medium-low heat for 10 minutes.
- O4 Add the pasta and basil to the soup. Cook the pasta in the soup according to packet directions, or until the pasta is cooked (if you are using the soup for lunches, under cook the pasta by 1 to 2 minutes to stop it going mushy). If the soup is too thick, add a little bit of water.
- 05 Season with salt and pepper. Garnish with baby basil leaves and add a drizzle of garlic infused oil and a sprinkle of parmesan cheese (if desired). Enjoy!



Shrimp Tacos (low FODMAP)

1 SERVING 25 MINUTES



INGREDIENTS

4 1/16 ozs Shrimp (large, peeled)

11/2 tsps Extra Virgin Olive Oil (optional: garlic infused)

1/4 tsp Chili Powder (optional)

1/8 tsp Sea Salt (divided)

2 2/3 ozs Green Cabbage (shredded)

2 Corn Tortilla

NUTRITION

AMOUNT PER SERVING

Calories	317	Carbs	33g
Fat	9g	Fiber	4g
Saturated	1g	Sugar	2g
Polyunsat	1g	Protein	26g
Monounsa	5g		

- 01 In a large bowl combine the shrimp, olive oil, chili powder and half of the salt. Let shrimp marinate for 10 to 15 minutes.
- 02 Meanwhile, in a second bowl combine the cabbage with remaining salt and toss well. Set aside.
- 03 Heat a large nonstick pan over medium-high heat. Cook the shrimp until no longer opaque, about 1 to 2 minutes per side.
- 04 Meanwhile, warm the tortillas in a skillet over medium-low heat turning occasionally until soft.
- 05 To assemble the tacos, layer the cabbage and shrimp on top of a warm tortilla. Enjoy!



Pan Fried Chicken and Vegetables

1 SERVING 35 MINUTES



INGREDIENTS

3 1/2 ozs Chicken Tenderloin

1 Carrot (medium, sliced)

11/3 ozs Red Bell Pepper (chopped)

1/4 cup Green Beans (10-15 beans)

2 tsps Extra Virgin Olive Oil

1 tbsp Maple Syrup

1 tsp Paprika

2 tbsps Basil Leaves (fresh, chopped)

13/4 tbsps Balsamic Vinegar

NUTRITION

AMOUNT PER SERVING


Calories	300	Carbs	29g
Fat	10g	Fiber	3g
Saturated	1g	Sugar	20g
Polyunsat	1g	Protein	21g
Monounsa:	7g		

- 01 Heat oil in a non-stick fry pan over medium-high heat.
- O2 Add chicken and season with paprika (or other herbs of choice). Cook chicken through until it is no longer pink in the center, about 3-5 minutes.
- 03 Meanwhile, microwave, steam or boil green beans, bell pepper and carrot until just cooked, about 3-4 minutes or cook in a seperate fry pan.
- 04 Once the chicken is cooked, stir through the basil, maple syrup and balsamic vinegar into the chicken and cook for 1 more minute.
- 05 Serve the chicken with vegetables.



Low FODMAP Hot Chocolate

1 SERVING 10 MINUTES



INGREDIENTS

- 1 cup Lactose Free Milk (or low FODMAP milk alternative)
- **2 tbsps** Cocoa Powder (or drinking chocolate check for low lactose)
- 1 tsp Cane Sugar (or 1tsp maple syrup)

NUTRITION

AMOUNT PER SERVING

Calories	173	Carbs	23g
Fat	6g	Fiber	4 g
Saturated	4g	Sugar	17g
Polyunsat	0g	Protein	10g
Monounsa	1g		

- O1 Add milk to a saucepan and heat it over medium-low heat. Once it is warmed through (not boiling), add the cocoa powder and maple syrup (or sugar). Whisk well to combine.
- O2 Continue to whisk until all ingredients are evenly distributed and it has reached your preferred temperature. Taste, and add more maple syrup (or sugar) if needed. Divide into mugs and enjoy!



Popcorn

1 SERVING 2 MINUTES



INGREDIENTS

3 1/2 ozs Popcorn (plain, up to 7 cups)

NUTRITION

AMOUNT PER SERVING

Calories	500	Carbs	57g
Fat	28g	Fiber	10g
Saturated	5g	Sugar	00
Polyunsat	13g	Protein	99
Monounsa	8g		

DIRECTIONS

01 Air pop or purchase in packet



Fresh Strawberries (low FODMAP)

1 SERVING 5 MINUTES



INGREDIENTS

1/2 oz Strawberries (5 medium)

NUTRITION

AMOUNT PER SERVING

Calories	5	Carbs	1 g
Fat	0g	Fiber	0g
Saturated	0g	Sugar	1g
Polyunsat	0g	Protein	0g
Monounsa	0g		

DIRECTIONS

01 Wash strawberries under cold water and remove the stems. Dry well. Slice and divide into bowls. Enjoy!



Nuts & Dark Chocolate

1 SERVING 5 MINUTES



INGREDIENTS

1 1/16 ozs Walnuts (10 nut halves)

1 1/16 ozs Dark Chocolate (at least 70% cacao)

NUTRITION

AMOUNT PER SERVING

Calories	368	Carbs	18g
Fat	32g	Fiber	5g
Saturated	10g	Sugar	9g
Polyunsat	14g	Protein	7g
Monounsa	3g		

DIRECTIONS

01 Divide dark chocolate and walnuts between bowls. Enjoy!



Mandarin

1 SERVING 2 MINUTES



INGREDIENTS

1 Mandarin (or other low FODMAP fruit serve)

NUTRITION

AMOUNT PER SERVING

Calories	47	Carbs	12g
Fat	0g	Fiber	2g
Saturated	0g	Sugar	9g
Polyunsat	0g	Protein	1 g
Monounsa	0g		

DIRECTIONS

01 Slice into wedges or peel and section. Enjoy!



Coconut Chia Pudding

1 SERVING 1 HOUR



INGREDIENTS

1/3 cup Canned Coconut Milk

1/3 cup Water

2 tbsps Chia Seeds

1/2 tsp Vanilla Extract

NUTRITION

AMOUNT PER SERVING

Calories	285	Carbs	13 g
Fat	24g	Fiber	6g
Saturated	15g	Sugar	1 g
Polyunsat	0g	Protein	5g
Monounsa:	0g		

- O1 Combine all ingredients in a large container. Refrigerate for at least one hour or until chia seeds have set.
- 02 Stir well and divide into cups or containers if on-the-go. Enjoy!

